ALAMEDA COUNTY

Social Services Agency

October 2016 MONTHLY REPORT





Our Mission

To promote the economic and social well being of individuals, families, neighborhoods and communities.

Our agency is comprised of over 2,300 individuals working collectively and in partnership with community based organizations to serve the needs of the community.

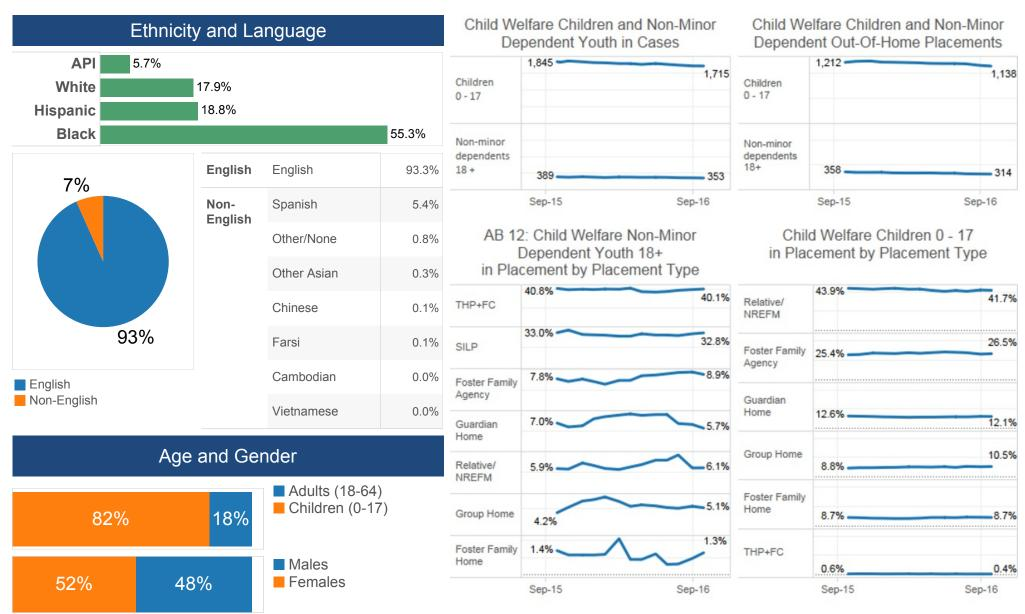






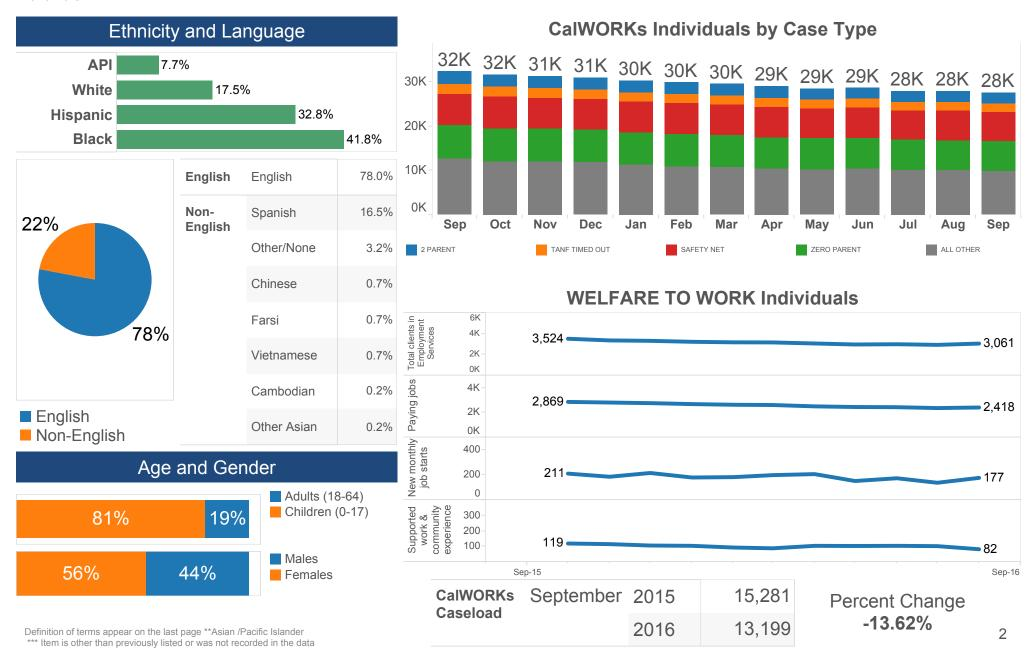
Child Welfare October 2016

Child Welfare (CW) provides services to improve the lives of children and families in Alameda County by serving children and youth who have experienced, or are at risk of experiencing, abuse or neglect.

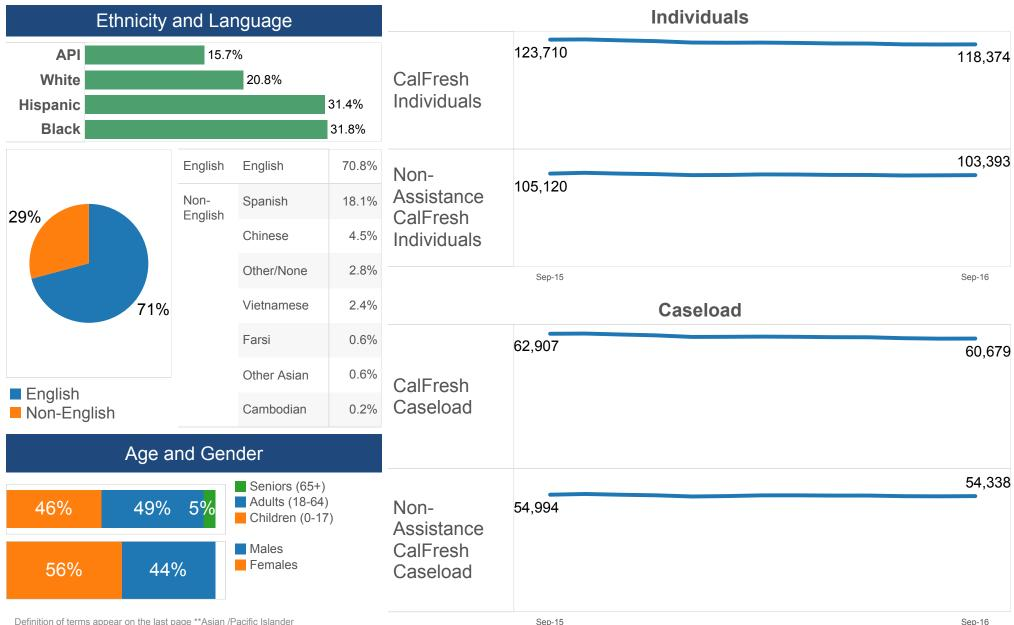


CalWORKs October 2016

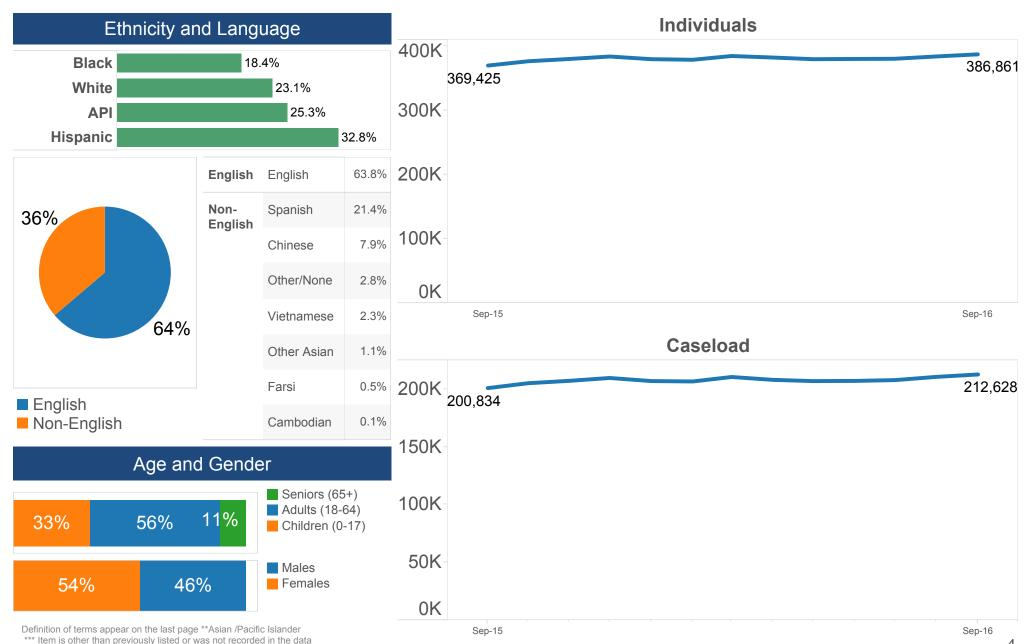
The California Work Opportunity and Responsibility to Kids (CalWORKs) Program provides time-limited cash aid, employment and employment support services to eligible adults with children.



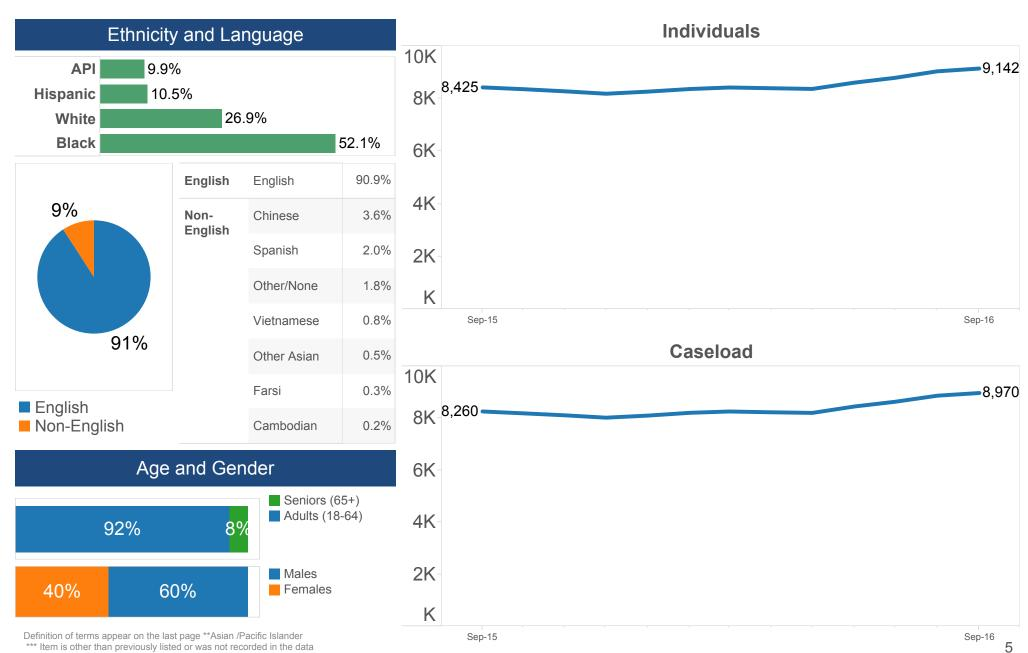
CalFresh (formerly known as Food Stamps) is California's version of the Federal Supplemental Nutrition Assistance Program (SNAP). The CalFresh Program helps to improve the health and well-being of qualified households and individuals by providing them a means to meet their nutritional needs.



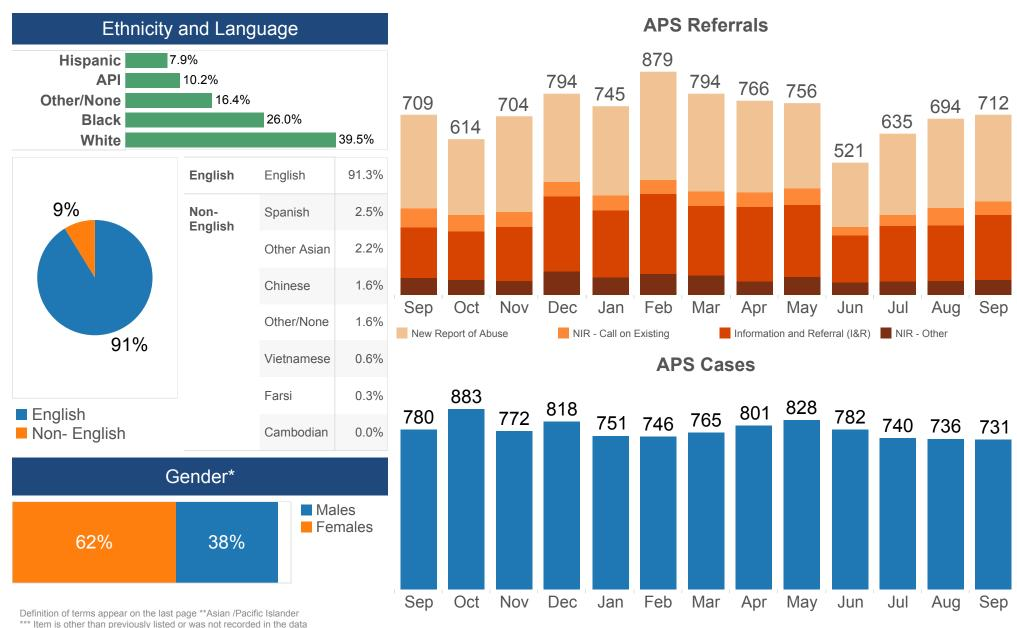
Definition of terms appear on the last page **Asian /Pacific Islander *** Item is other than previously listed or was not recorded in the data Medi-Cal (MC) provides coverage for comprehensive medical services for low-income children, families, seniors, and persons with disabilities.



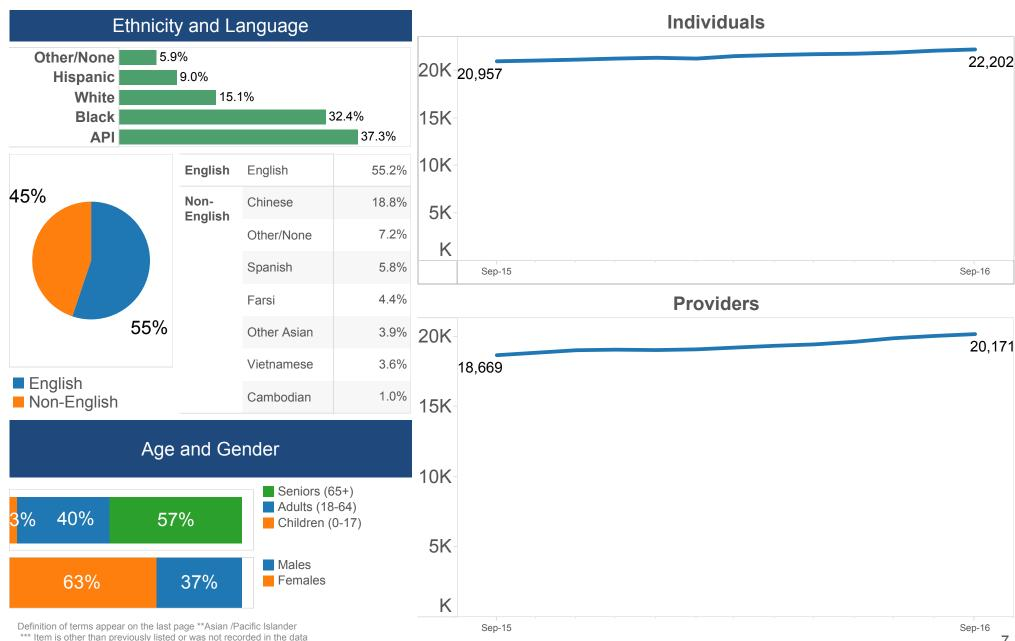
General Assistance (GA) provides cash aid to indigent adults and emancipated minors who are legal residents of Alameda County and who have no other means of support.



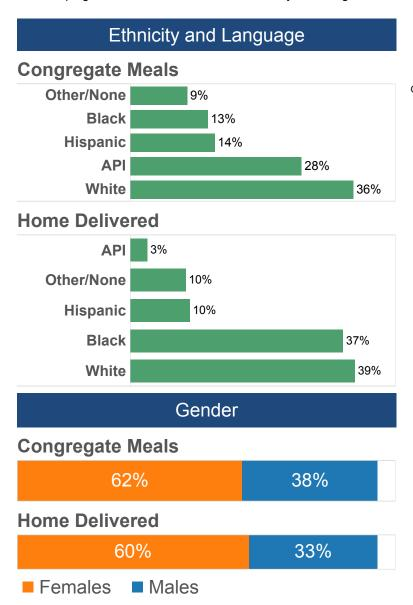
Alameda County Division of Adult Protection (DAP) consists of Adult Protective Services (APS), Office of the Public Guardian-Conservator (PG/PC), and the Public Administrator's Office (PA). Together these programs provide a continuum of services that form a safety net for vulnerable adults.



IHSS provides homecare for the elderly and persons with disabilities to support them in their own homes and communities, rather than placing them in more restrictive and expensive institutional care settings.



The Alameda County Area Agency on Aging (AAA) prevents isolation, premature institutionalization, abuse, and negative health outcomes for seniors. In partnership with County-based adult services programs and a wide network of community-based organizations, the AAA provides a continuum of care that is both responsive to seniors' needs and flexible in design.



Access to Nutritious Food

Congregate and Home Delivered Meals provide meals to Alameda County Seniors who cannot prepare or obtain nutritionally adequate meals for themselves. These meals assist clients in maintaining a nutritious diet.







13,783 HOME DELIVER

Demographics by Program - Individuals

October 2016

	Medi-Cal		CalFresh		CalWORKs		IHSS		Gene Assist		Child Welfare			
Total Persons	386,861		118,374		27,888		22,202		9,142		2,084 All Cases		<u>1,452</u> In Care	
Seniors (65+)	42,844	11%	6,380	5.4%	7	0.03%	12,627	57%	707	7.7% -	All Ca			al C
Seniors (65+)	17,060	4.4%	2,629	2.2%		0.01%	3,811	17.2%	268	2.9% -				
Senior Females	25,784	6.7%	3,751	3.2%		0.01%	8,816	39.7%	439	4.8% -				
Adults (18-64)	216,558	56%	57,727	49%	5,311	19%	8,801	40%	8,434	92%	368	18%	193	22%
Adult Males	94,358	24.4%	22,699	19%	1,041	3.7%	3,798	17%	5,198	57%	141	6.8%	0	8.3%
Adult Females	122,200	31.6%	35,027	30%	4,270	15.3%	5,003	23%	3,236	35%	227	10.9%	193	13.3%
Children (0-18)	127,459	33%	54.268	46%	22,570	81%	774	3%	1	0.01%	1.716	82%	1,138	78%
Child Males	64,672	16.7%	27,205	23.0%	11,255	40.4%	519	2.3%		0.0%	869	41.7%	563	38.8%
Child Females	62,787	16.2%	27,062	22.9%	11,315	40.6%	255	1.1%		0.00%	847	40.6%	575	39.6%
Ethnicity			Since Variables		a to 10 Magnetine					111000000000000000000000000000000000000				
API	97,734	25.3%	18,559	15.7%	2,146	7.7%	8,284	37.3%	904	9.9%	119	5.7%	95	6.6%
Black	71,285	18.4%	37,609	31.8%	11,646	41.8%	7,183	32.4%	4,760	52.1%	1,153	55.3%	744	51.2%
Hispanic	126,929	32.8%	37,134	31.4%	9,146	32.8%	1,998	9.0%	961	10.5%	392	18.8%	307	21.2%
Native American	1,101	0.3%	467	0.4%	74	0.3%	56	0.3%	55	0.6%	44	2.1%	26	1.8%
White	89,400	23.1%	24,594	20.8%	4,875	17.5%	3,363	15.1%	2,461	26.9%	373	17.9%	277	19.0%
Other/None	413	0.1%	11	0.01%	1	0.004%	1,318	5.9%	1	0.01%	3	0.14%	2	0.1%
Language														
English	246,712	63.8%	83,860	70.8%	21,748	78.0%	12,251	55.2%	8,307	90.9%	1,945	93.3%	1,331	91.7%
Non-English	140,149	36.2%	8,131	29.2%	6,140	22.0%	9,951	44.8%	835	9.1%	139	6.7%	121	8.3%
Cambodian	565	0.1%	47	0.2%	47	0.2%	222	1.0%	14	0.2%		0%		0.0%
Chinese	30,742	7.9%	1,241	4.5%	187	0.7%	4,181	19%	325	3.6%	3	0.1%		0.5%
Farsi	1,888	0.5%	171	0.6%	185	0.7%	986	4.4%	29	0.3%		0.1%		0.0%
Spanish	82,809	21.4%	5,061	18.1%	4,604	16.5%	1,296	5.8%	186	2.0%	113	5.4%	90	6.2%
Vietnamese	9,039	2.3%	664	2.4%	184	0.7%	802	3.6%	72	0.8%		0.0%	2	0.1%
Other Asian	4,398	1.1%	167	0.6%	42	0.2%	872	3.9%	47	0.5%		0.3%	2	0.1%
Other/None	10,708	2.8%	779	2.8%	891	3.2%	1,592	7.2%	162	1.8%	16	0.8%	19	1.3%

Individuals by Program and City of Residence												Octo	ber 20)16		
			Individua	dividuals* Medi-Cal		CalFresh CalW		ORKs IHSS		General Assistance		Child Welfare				
Location	City Population	% of County	Clients	% of Pop	Clients	% of Pop	Clients	% of Pop	Clients	% of Pop	Clients	% of Pop	Clients	% of Pop	Clients	% of Po
North County	646,269	40.5%	189,691	11.9%	181,099	11.4%	67,041	4.2%	16,742	1.0%	10,668	0.67%	6,188	0.4%	645	0.04%
Oakland	410,603	25.8%	154,326	9.7%	147,170	9.2%	57,910	3.6%	14,909	0.9%	7,002	0.44%	5,426	0.3%	557	0.03%
Berkeley	118,780	7.4%	15,172	1.0%	14,349	0.9%	4,182	0.3%	833	0.1%	2,677	0.17%	523	0.03%	40	0.003%
Alameda	76,638	4.8%	14,147	0.9%	13,759	0.9%	3,562	0.2%	717	0.045%	618	0.04%	168	0.01%	33	0.002%
Albany	18,565	1.2%	2,909	0.2%	2,821	0.2%	549	0.03%	145	0.009%	165	0.01%	11	0.001%	5	0.00039
Piedmont	11,113	0.7%	522	0.0%	507	0.0%	77	0.00%	5	0.000%	0	0.00%	6	0.0004%	0	0.00%
Emeryville	10,570	0.7%	2,615	0.2%	2,493	0.2%	761	0.05%	133	0.008%	206	0.01%	54	0.003%	10	0.001%
Tri-City	343,499	21.5%	62,913	3.9%	61,204	3.8%	13,269	0.8%	2,599	0.2%	6,302	0.40%	751	0.0%	168	0.01%
Fremont	226,551	14.2%	35,814	2.2%	34,861	2.2%	7,211	0.5%	1,354	0.1%	3,625	0.23%	507	0.03%	101	0.01%
Union City	72,744	4.6%	17,322	1.1%	16,898	1.1%	3,791	0.2%	751	0.0%	2,101	0.13%	144	0.01%	44	0.003%
Newark	44,204	2.8%	9,777	0.6%	9,445	0.6%	2,266	0.1%	494	0.0%	577	0.04%	100	0.01%	23	0.00%
Central County	326,170	20.5%	114,057	7.2%	110,362	6.9%	31,355	2.0%	6,894	0.4%	3,748	0.24%	1,868	0.1%	335	0.02%
Hayward	152,889	9.6%	63,825	4.0%	61,684	3.9%	18,474	1.2%	4,316	0.3%	1,648	0.10%	1,242	0.1%	177	0.01%
San Leandro	88,441	5.5%	33,509	2.1%	32,422	2.0%	9,089	0.6%	1,893	0.1%	1,318	0.08%	446	0.03%	99	0.01%
Castro Valley	61,388	3.8%	9,352	0.6%	9,091	0.6%	2,007	0.1%	370	0.02%	412	0.03%	90	0.01%	30	0.002%
San Lorenzo	23,452	1.5%	7,371	0.5%	7,165	0.4%	1,785	0.1%	315	0.02%	371	0.02%	90	0.01%	29	0.002%
Tri-Valley	216,684	13.6%	24,490	1.5%	23,841	1.5%	5,162	0.3%	1,153	0.07%	1,400	0.09%	274	0.0%	96	0.01%
Livermore	85,990	5.4%	12,696	0.8%	12,309	0.8%	3,163	0.2%	760	0.05%	330	0.02%	172	0.01%	60	0.004%
Pleasanton	74,850	4.7%	6,257	0.4%	6,136	0.4%	955	0.1%	187	0.01%	494	0.03%	45	0.003%	14	0.001%
Dublin	55,844	3.5%	5,537	0.3%	5,396	0.3%	1,044	0.1%	206	0.01%	577	0.04%	57	0.004%	22	0.001%
Other	61,947	3.9%	10,527	0.7%	10,362	0.6%	1,551	0.1%	496	0.0%	82	0.0%	61	0.004%	811	0.1%
% of County	1,594,569	100.0%	401,766	25.2%	386,861	24.3%	118,374	7.4%	27,888	1.7%	22,202	1.4%	9,142	0.57%	2,055	0.13%

Individuals by Program and City of Pesidence

Source: California Department of Finance, Demographic Research Unit, California State Census Data, City/County Population Estimates 2015; Alameda County Social Services Agency, CALWIN Data Extract MR0009E, Geographic Information and Census Tract Extract

^{*} These are individuals receiving aid from one or more county programs, listed by city of residence. This total does not include Adult & Aging, or add up to the total of all seven programs because individuals my be enrolled in several programs.

	Child Welfare								
Placement Definitions									
Transitional Housing Program for Non- Minor Dependents in extended foster care	Transitional Housing Program for Non-Minor Dependents in extended foster care								
SILP	Supervised Independent Living Placement								
Guardian Home	Placement with court appointed legal guardian								
Relative/NREFM	Relative / Non Relative Extended Family Member								
Group Home	24-Hour staffed residential and/or treatment facility for foster youth								
Foster Family Agency	An agency that provides foster homes through a network of providers they supervise; licensed through Community Care Licensing								
Foster Family Home	County sponsored foster care home								
	CalWORKs								
Tun Desert Femilies	Comilies with shildren living in the home with two pen dischlad natural or adoptive parents								
Two Parent Families Non-Needy Caretaker	Families with children living in the home with two non-disabled, natural or adoptive parents Families with children living in the home whose natural or adoptive parents are ineligible or excluded from receiving assistance.								
TANF Timed-Out	Families with children living in the home whose parents are ineligible for receiving assistance because an adult head-of-household or spouse of a head-of-household has received Federal TANF assistance for a total of 48 cumulative months								
Child Only	Families with children living in the home whose parents are ineligible for receiving assistance								
Total clients in Welfare to Work	All active CalWORKs adults who have been registered into the Welfare to Work (WTW) program. WTW is th mandatory employment and training program for CalWORKs adults. Clients must register for WTW unless exempted for a condition that prevents them from working. Not all registered WTW clients are actively engaged in the program, as they may be scheduled for activities that have not yet begun, between activities, or non-compliant prior to sanction.								
Supported work & community experience	Includes public or private sector employment, under the close supervision of the activity provider, that he provide basic job skills, and can help lead to eventual unsubsidized employment.								
Paying jobs	Includes unsubsidized and subsidized self-employment, public and private sector jobs								
	CalF resh								
Non Assistance CalFresh Individuals	Client receives CalFresh assistance but does not receive a monthly cash grant under the California Work Opportunity and Responsibility to Kids (CalWORKs) program or other state-funded program								
All CalFresh Individuals	All clients receiving CalFresh								
Non Assistance CalFresh Caseloads	A CalFresh case in which none or less than all household members receives public assistance (e.g. cash benefit through CalWORKs).								
All CalFresh Caseloads	All cases receiveing CalFresh								